

# Water Watch for March 2024

### **Withdrawal**

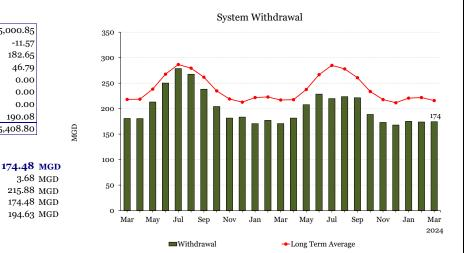


CWTP + NCST Delta + CVA + Clinton + Quinapoxet + Leominster + Worcester + McLaughlin Fish Hatchery

CWTP	5,000.85
NCST Delta	-11.57
CVA	182.65
Clinton	46.79
Quinapoxet	0.00
Leominster	0.00
Worcester	0.00
McLaughlin Fish Hatchery	190.08
System Withdrawal Total:	5,408.80

March's 2024 Withdrawal:
Departure from last year:

March's 40 year Average: 215.88 MGD
Year to Date Average: 174.48 MGD
Last 12 Month's Average: 194.63 MGD



#### **Yield**

System Withdrawal + Quabbin Change + Swift River Release + Wachusett Change + Nashua River Release + Seepage + Wachusett Aq. -Pine Hill Overflow

	*
System Withdrawal	5,408.80
Quabbin Change	8,912.00
Swift River Release	9,152.44
Wachusett Change	2,162.00
Nashua River Release	4,845.48
Seepage	27.90
Wachusett Aqueduct	0.00
* Maintenance Flow *	87.03
Cosgrove Aqueduct Drain	18.06
Pine Hill Overflow	1,226.94
Total:	29,386.78

 March's 2024 Yield:
 947.96 MGD

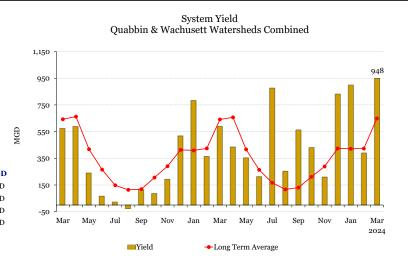
 Departure from Last Year:
 358.21 MGD

 March's 40 year Average:
 648.87 MGD

 Year to Date Average:
 745.40 MGD

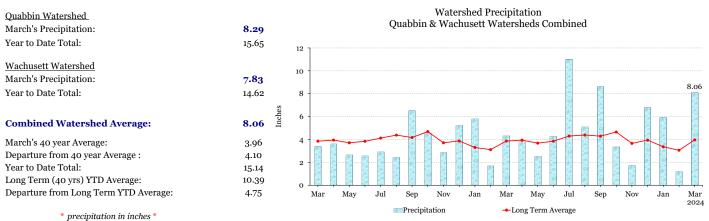
 Last 12 Month's Average:
 533.85 MGD

Yield as a % of March's 40 year Average:



## **Precipitation**

146.1%



### **Change in Reservoir Storage**

	Quabbin Reservoir			Wachusett Reservoir		
Date	Elevation	Volume	% Capacity	Elevation	Volume	% Capacity
04/01/24	530.45	416,056	100.9%	391.13	60,631	92.3%
03/01/24	529.35	407,144	98.8%	389.45	58,469	89.0%
Difference	1.10	8,912	2.2%	1.68	2,162	3.3%